

# **OG-300 Solar Water Heating System Certification**

# No./30004364

Issued: January 28, 2022 Expiration Date: October 01, 2024

# www.solar-rating.org | (800) 423-6587 | (562) 699-0543

CERTIFICATION HOLDER:	EVALUATION SUBJECT	
SunEarth, Inc. 8425 Almeria Avenue Fontana, CA 92335 USA www.sunearthinc.com	BRAND:	Cascade 2
	MODEL:	C2-20T-30-TLG
	TYPE:	Pumped, Indirect, Drainback

### PRODUCT CERTIFICATION SYSTEM:

The ICC-SRCC OG-300 system certification program includes evaluation and performance ratings for solar water heating systems as established in the <u>ICC-SRCC Rules for Solar Heating & Cooling Product Listing Reports</u>. The program also includes periodic factory inspections and surveillance of the manufacturer's quality management system.

**COMPLIANCE WITH THE FOLLOWING STANDARD(S):** ICC 900/SRCC 300 – 2020, Solar Thermal System Standard

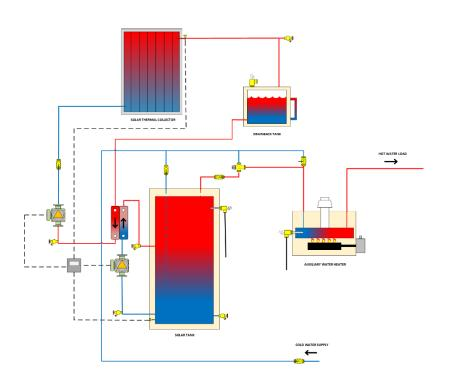
ENERGY STAR® Residential Water Heater Specification (v.5)


**SOLAR UNIFORM ENERGY FACTOR (SUEF):** 99.0, Very Small Draw Profile

The Solar Uniform Energy Factor (SUEF) is determined through modeling using the TRNSYS software package per the specification established in *ICC 900/SRCC 300, Appendix B*.

### **INSTALLATION:**

The solar water heating system must be installed in accordance with the manufacturer's published installation instructions. Installation must conform to the requirements of the applicable code and is subject to approval by the code official having jurisdiction. This certification is valid only for a system composed of the components configured as shown in the schematic below:





### **PARTS LIST:**

Part	Quantity	Evaluated Component	
Collector	1	SunEarth TRB-20 (OG-100 #10002146)	
Solar Tank	1	AO Smith ProLine ENS-30 (114 L volume)	
Drainback Tank	1	SunEarth DBT 10 SS (38 L volume)	
Auxiliary Water Heater	1	Generic Tankless Water Heater	

### **IDENTIFICATION:**

Certified systems must be identified with the OG-300 certification mark below in accordance with the <u>Rules for Certification Mark</u> and <u>Certificate Use</u> and labeled in with the information below per ICC 900/SRCC 300:



- 1. Manufacturer's name and model number.
- 2. OG-300 system certification number
- 3. OG-100 collector certification number(s) and quantity.
- 4. Heat transfer fluid and concentration range.
- 5. Storage and expansion tank volumes.
- 5. Relief valve specification and setpoint.
- 7. Maximum water supply pressure.
- 8. Maximum solar loop pressure.
- 9. Flow rate range (where a flow meter is installed).
- 10. Backup energy rating. For electrical, phase/volts/amps. For gas, minimum pressure.
- 11. Installation date field (to be entered by the installer in the field).

### **CONDITIONS:**

The certified solar water heating system must comply with the following conditions:

- 1. Systems must be installed and operated in accordance with the manufacturer's instructions and local codes.
- 2. Systems must include all components installed in the configuration shown in the schematic in the OG-300 certification document.
- 3. Systems must use one of the OG-100 certified solar collector options from the list above. Where more than one collector is installed in a system, all collectors must be the same model.
- 4. Systems must utilize heat transfer fluids approved by the manufacturer.
- 5. Certifications are not to be construed as representing aesthetics or any other attributes not specifically addressed, nor are they to be construed as an endorsement of the subject of the report or a recommendation for its use.
- 6. There is no warranty by ICC-SRCC express or implied, as to any finding or other matter in this certification, or as to any product covered by the certification.

## **REGIONAL RATINGS:**

Thermal performance ratings are provided for the system based on computer modeling to standard OG-300 rating conditions and a hot water load of 64.3 gallons (243.3 L) per day at a setpoint of 125°F (52°C) for comparison. Performance is given using the following values:

Annual Solar Fraction ( $SF_A$ ): The portion of the total conventional hot water heating load (including tank standby losses) provided by solar energy averaged over one year.

<u>Annual Energy Savings (AES):</u> The projected energy savings over a period of one year for the system compared to a baseline tank-type water heater using the same fuel source.

Results are given for several climate zones throughout Nort America. Climate zones are as established in ANSI/ASHRAE 169, Climatic Data for Building Design Standard. Actual thermal performance and energy savings for an installed system will vary with local conditions, installation details and hot water usage.

## UNITED STATES OF AMERICA

## **OG-300 LOCAL ANNUAL SOLAR WATER HEATING SYSTEM PERFORMANCE**

System performance at several geographic locations in the United States corresponding to climate zones as established in ASHRAE 169 is provided below. Ratings are determined using weather data, solar irradiance and water supply temperature over a period of one year for the specific locations listed below. Ratings for locations in California and Hawaii are provided on separate state maps on the following pages.



USA			
Location	Climate Zone (ASHRAE 169)	Annual Solar Fraction (SF <sub>A</sub> )	Annual Energy Savings (kWh)
AK – Anchorage	7	0.34	2700
AZ - Phoenix	2B	0.69	3780
CO – Denver	5B	0.52	3610
FL - Tampa	2A	0.63	3320
GA - Atlanta	3A	0.54	3330
MA - Boston	5A	0.46	3120
MO - St. Louis	4A	0.49	3220
MT - Helena	6B	0.45	3320
TX - Dallas-Fort Worth	3A	0.58	3380
WA - Seattle	4C	0.42	2880
WI - Milwaukee	6A	0.44	3120

# **STATE OF CALIFORNIA**

### **OG-300 LOCAL ANNUAL SOLAR WATER HEATING SYSTEM PERFORMANCE**

System performance at several geographic locations in the state of California corresponding to building climate zones as established by the California Energy Commission (CEC) is provided below. Ratings are determined using weather data, solar irradiance and water supply temperature over a period of one year for the specific locations listed below.



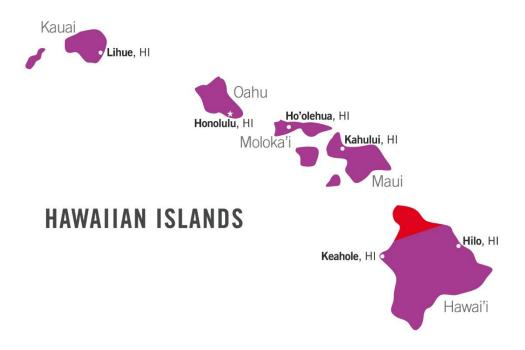
State of California			
Location*	Climate Zone (ASHRAE 169)	Annual Solar Fraction (SF <sub>A</sub> )	Annual Energy Savings (kWh)
CCZ 1- Arcata	7	0.45	3040
CCZ 2 - Santa Rosa	6B	0.55	3540
CCZ 3 - Oakland	3C	0.54	3520
CCZ 4 - Sunnyvale	4C	0.57	3610
CCZ 5 - Santa Maria	5C	0.57	3690
CCZ 6 - Los Angeles	3B	0.59	3530
CCZ 7 - San Diego	3B	0.59	3660
CCZ 8 – El Toro	3B	0.61	3680
CCZ 9 - Burbank	3B	0.60	3710
CCZ 10 - Riverside	3B	0.62	3520
CCZ 11 - Red Bluff	3B	0.58	3620
CCZ 12 - Sacramento	3B	0.59	3700
CCZ 13 - Fresno	3B	0.61	3780
CCZ 14 - China Lake	3B	0.65	3780
CCZ 15 - El Centro	3B	0.71	3720
CCZ 16 - Mt. Shasta	7	0.52	3520

<sup>\*</sup> California Building Climate Zones and representative cities are established by the California Energy Commission for use in the CA Title 24 Energy Efficiency Standards

# **HAWAIIAN ISLANDS**

## **OG-300 LOCAL ANNUAL SOLAR WATER HEATING SYSTEM PERFORMANCE**

System performance at several geographic locations in the Hawaiian Islands corresponding to climate zones as established in ASHRAE 169 is provided below. Ratings are determined using weather data, solar irradiance and water supply temperature over a period of one year for the specific locations listed below.



State of Hawaii				
Location		Climate Zone (ASHRAE 169)	Annual Solar Fraction (SF <sub>A</sub> )	Annual Energy Savings (kWh)
Hilo	Hawaii Island	1	0.58	3000
Honolulu	Oahu Island	1	0.67	3320
Kahului	Maui Island	1	0.67	3340
Keahole	Hawaii Island	1	0.64	3370
Lihue	Kaua'i Island	1	0.63	3210
Ho'olehua	Moloka'i Island	1	0.37	3320

# **CANADA**

## **OG-300 LOCAL ANNUAL SOLAR WATER HEATING SYSTEM PERFORMANCE**

System performance at several geographic locations in Canada corresponding to climate zones as established in ASHRAE 169 is provided below. Ratings are determined using weather data, solar irradiance and water supply temperature over a period of one year for the specific locations listed below. OG-30 annual ratings are based on a 243 L (64.3 gal) per day hot water load.



Canada			
Location	Climate Zone (ASHRAE 169)	Annual Solar Fraction (SF <sub>A</sub> )	Annual Energy Savings (kWh)
AB - Edmonton	5	0.43	3340
NS - Halifax	7A	0.40	2910
ON - Toronto	7A	0.44	3160
QC - Quebec City	5	0.42	3170
MB – Winnipeg	7A	0.42	3320
AB - Calgary	7A	0.44	3420
BC - Vancouver	7	0.43	2940

# CENTRAL AMERICA AND CARIBBEAN REGION

## **OG-300 LOCAL ANNUAL SOLAR WATER HEATING SYSTEM PERFORMANCE**

System performance at several geographic locations in Central America and the Caribbean region corresponding to climate zones as established in ASHRAE 169 is provided below. Ratings are determined using weather data, solar irradiance and water supply temperature over a period of one year for the specific locations listed below.



Central America & Caribbean Region			
Location	Climate Zone (ASHRAE 169)	Annual Solar Fraction (SF <sub>A</sub> )	Annual Energy Savings (kWh)
Barbados - Christ Church	1	0.73	3520
Costa Rica – San Jose	1	0.62	4220
Jamaica - Kingston	1	0.75	3640
Mexico - Monterrey	2	0.52	2990
Mexico - Mexico City	2	0.53	3590
Belize - Belize City	1	0.64	3100
Puerto Rico - San Juan	1	0.68	3310